Use With: OM-05146

MR-05147

PUBLICATION NUMBER PL-05148-01 August 10, 2000



## PUMP MODEL VGH1 1/4B31—B

MANUAL PART 2 of 3

PARTS
LIST
WITH
PERFORMANCE CURVE

PL-05148 VGH SERIES

#### PERFORMANCE CURVE - SECTION A

### RECORDING MODEL AND SERIAL NUMBERS

Please record the pump model and serial number in the spaces provided below and in the separate <u>Installation/Operation Manual</u> accompanying your pump. Your Gorman-Rupp distributor needs this information when you require parts or service.

Pump Model:	
Serial Number:	

#### WARRANTY INFORMATION

The pump warranty is provided as part of Gorman-Rupp's support program for customers who operate and maintain their equipment as described in this manual and other accompanying literature. Please note that should the equipment be abused or modified to change its performance beyond the original factory specifications, the warranty will become void and any claim will be denied.

#### PERFORMANCE CURVES

The performance curves on the following page are based on 70° F (21° C) clear water at sea level. Since pump installations are seldom identical, your performance may be different due to such factors as viscosity, specific gravity, elevation, temperature, and impeller trim.

If your pump serial number is followed by an "N", your pump is **NOT** a standard production model. Contact the Gorman-Rupp Company to verify performance or part numbers.



Pump speed and operating condition points must be within the continuous performance range shown on the curve(s).

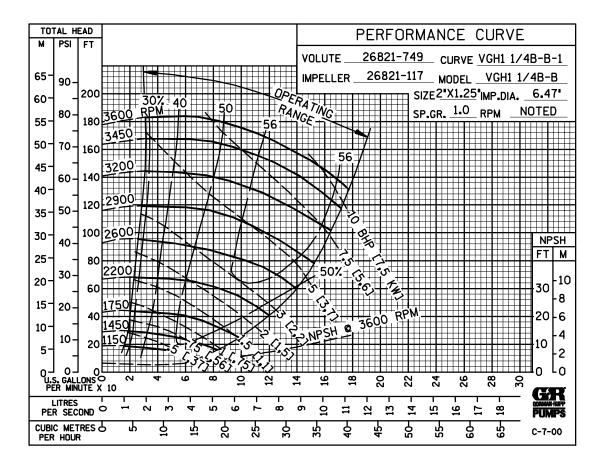
PARTS LIST MANUAL PAGE A – 1

VGH SERIES PL-05148

This Page Intentionally Blank

PAGE A – 2 PART LIST MANUAL

PL-05148 VGH SERIES

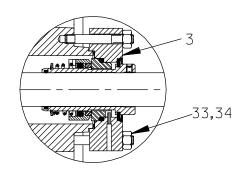


Performance Curve - Model VGH1 1/4B31-B

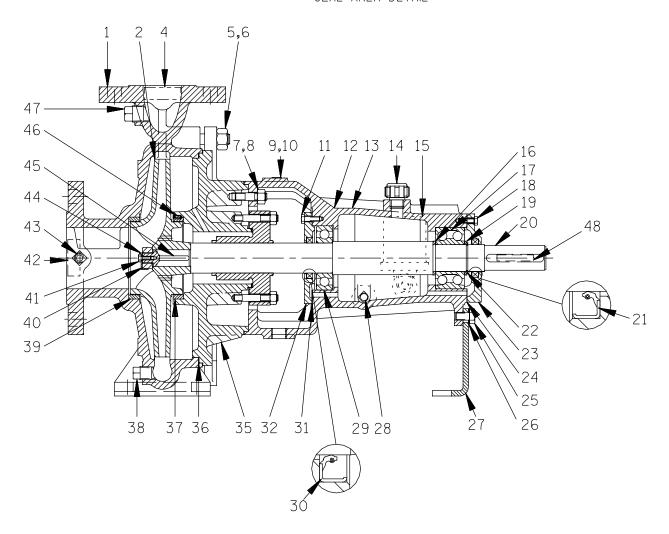
PARTS LIST MANUAL PAGE A – 3

VGH1 1/4B31-B

S/N 1210318 Up PUMP ISSUE 1



SEAL AREA DETAIL



#### THE GORMAN-RUPP COMPANY • MANSFIELD, OHIO

#### S/N 1210318 Up PUMP ISSUE 1

If your pump serial number is followed by an "N", your pump is **NOT** a standard production model. Contact the Gorman-Rupp Company to verify part numbers.

ITEM NO.	PART NAME	PART NUMBER	MAT'L CODE	QTY	ITEM NO.	PART NAME	PART NUMBER	MAT'L CODE	QTY
1 2 * * 4 5 6 7 8 9 10 11 12 13 14 15 16 17 * 18 19	CARTRIDGE SEAL ASSY DISCHARGE DECAL STUD HEX NUT STUD HEX NUT NAME PLATE DRIVE SCREW HEX HD CAPSCREW BEARING HOUSING ROTATION DECAL OIL INLET PLUG CONSTANT LEVEL OILER BEARING SPACER BEARING HEX HD CAPSCREW BEARING HEX HD CAPSCREW BEARING SPACER	26821-749 26821-591 6588BJ 26821-884 26821-933 26821-877 26821-932 38814-068 BM#04-03 22645-035 26821-061 2613M 26821-616	CODE 13000 17000	1 1 1 6 6 4 4 1 2 4 1 1 1 1 1 1	27 '28 29 **	BEARING COVER HEX NUT STUD SEAL PLATE SEAL PLATE GASKET COVER WEAR RING CASING DRAIN PLUG	26821-211 P04 S390 26821-632 26821-801 26821-875 26821-694 26821-694 26821-781 P04 26821-787 26821-787 26821-131 22645-003 6588AG P04 26821-191 26821-831 26821-941	15079 15079 15079 15079 15079 15079	1 1 1 1 1 1 4 4 1 1 1 1 1 1 1 1 1 1 1 1
20 *	IVII EEEEIT OTIVU T	26821-857		1	46 47	PIPE PLUG	26821-941 P06	 15079	2
21 *	OIL OL/ IL	26821-632		1	48	SHAFT KEY	N0406	15990	1
22 23	SNAP RING BEARING COVER	26821-382 26821-804		1					
23 24 *				1	NOTS	HOWN: LUBE DECAL	20016 074		4
24 <sup>(A)</sup>	HEX HD CAPSCREW	22645-131		1		INSTR TAG PAPER	38816-074 38817-011		1
26	WASHER	K05	15991	1		INSTR TAG PAPER	38817-024		1

<sup>\*</sup> INDICATES PARTS RECOMMENDED FOR STOCK

©Copright by the Gorman-Rupp Company

# For U.S. and International Warranty Information, Please Visit www.grpumps.com/warranty or call:

U.S.: 419-755-1280 International: +1-419-755-1352

For Canadian Warranty Information,
Please Visit www.grcanada.com/warranty
or call:
519-631-2870